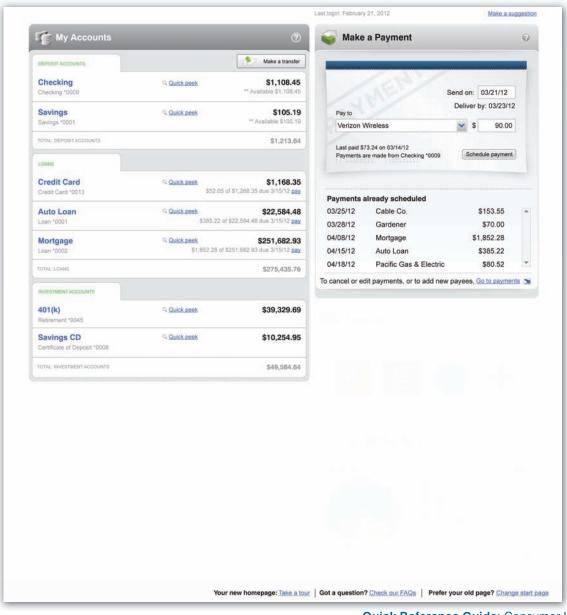
Quick Reference Guide: New Consumer Online Banking Home Page and Account History Page

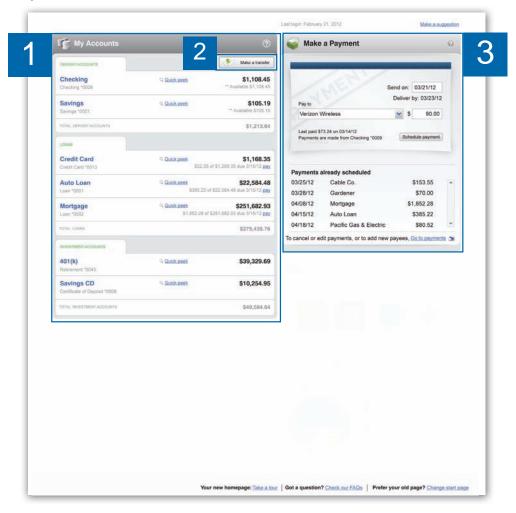
The new Consumer Online Banking Home Page is a combination of tools giving your customers the ability to manage their money quickly and easily from one place. In just a few clicks or less, your customers can take charge of key financial tasks including:

- · Check account balances
- View transaction history
- Transfer funds
- · Pay bills



OVERVIEW

Outline of Key Features



My Accounts

The My Accounts tool puts the customer's current and recent financial history in one view. Accounts are grouped by type (Deposit, Loans, etc) and are listed with account names, numbers and balances in one organized, easy to scan list. Customers can also click the Quick Peek link to view more details of each account.

Make a Transfer

Customers can now click the Make a Transfer button for access to quick money movement. It's a fast and easy way for customers to move money into savings to achieve their goals or into checking to cover bills in a few seconds. Make transferring money as easy as a click and a few keystrokes.

3

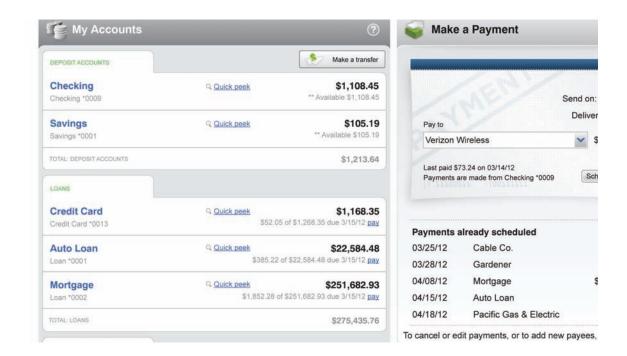
Make a Payment

The most basic and often used functions of bill pay are integrated right onto the Make a Payment feature. Customers can keep on top of recent bills and pay them in a few clicks. All the scheduled payees already set up in bill pay are listed – customers can simply select one, enter a date and amount and the bill is paid. Scheduled payments are also easily reviewed on the page.

MY ACCOUNTS

Check Balances

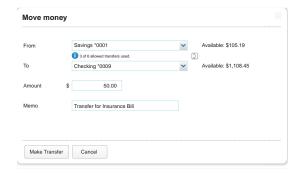
Each account is listed in its proper category - deposit, loan, or investment - with its balance. All accounts are there in one glance on the home page. To view more details, such as recent deposits or withdrawals, customers can simply click on the Quick Peek link. When more information is needed, the "go to account history" link on the Quick Peek view takes the customer directly to the main history page for that account.

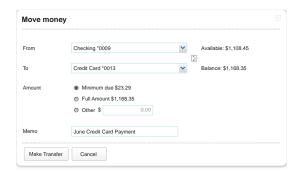


MAKE A TRANSFER

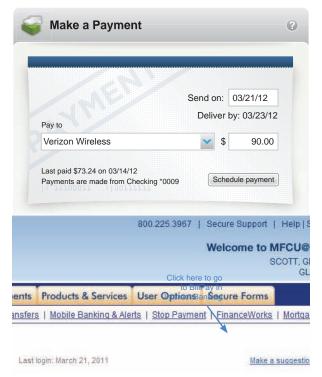
Move Money Now

Users simply click the Make a Transfer button to quickly move money between accounts. With the simple view that appears on the home page, customers select the accounts and the amount, and then click to make the transfer. It is an easy tool that allows customers to pay loans and/or credit cards, move money to savings or add funds to checking all within seconds.





MAKE A PAYMENT



Simply "Write A Check"

Customers using this payment function will find it easy and fast to write these virtual checks. They simply select a payee from the list, select a date from the pop-up calendar, enter an amount and click the button. Once completed, the new payment appears in the list below, which shows all scheduled payments until they are cleared.

Full-Featured Bill Payment is a Click Away

To edit or cancel payments, set up payees or create recurring payments requires the main bill payment tool, which can be reached by clicking the "Go to payments" link.

ACCOUNT HISTORY PAGE

The new Account History page has been re-designed to make it easier for customers to browse through their transactions. Customers can check their transaction history, or simply verify a balance; all with a new look that matches the new Consumer Online Banking Home Page.

